

SimQRi - A Query-oriented Tool for the Efficient Simulation and Analysis of Process Models

Christophe Ponsard, Quentin Boucher, Gustavo Ospina

EXE 2016, Saint-Malo (France), 3rd October 2016







Centre d'Excellence en **Technologies** de l'**Information** et de la **Communication** www.cetic.be

SimQRi Project Context

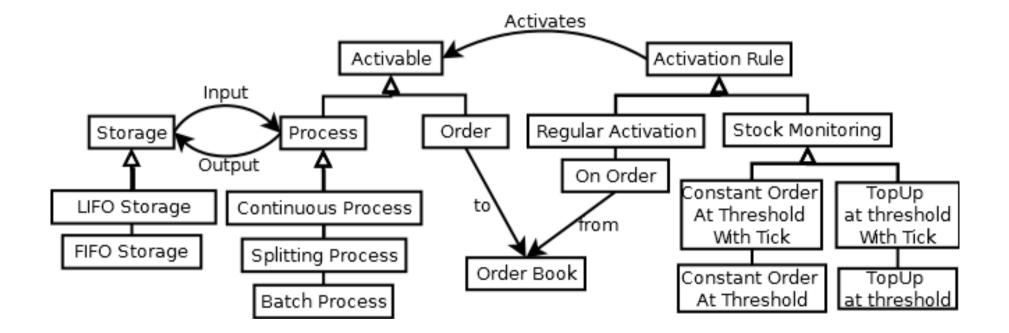


- Our context: SimQRi CORNET project http://simqri.cetic.be
 - Quantitative Risk Management in Supply Chains
 - Main goal:
 - Develop a practical tool-supported methodology to help SMEs assessing the risks and mitigating their impact in the production process
 - Main output: modelling and simulation toolbox
 - Modelling supply chains
 - Identifying delay, quantity, bad quality,...
 - Simulate alternative designs to reduce risk



SimQRi Simulation Framework: meta-model





Tool Demo



Modelling with SimQRi tools (The Eclipse one)

SimQRi Simulation Framework: Query Language



- Queries for Processes: atomic operators extracting basic metrics from processes
 - completedBatchCount(*p*) the total number of batches performed by *p*.
 - startedBatchCount(*p*) the number of (all) batches started by *p*.
 - totalWaitDuration(*p*) the total duration where *p* was not running until time *t* (on all lines)
 - meanLoad(p) is the ratio between of the completed batches and the total capacity
 - anyBatchStarted(p) true if a batch was started by the process at time t
 - •
- *Queries for Storages:* are atomic operators that extract basic metrics from stores
 - empty(s) true if s is empty at time t, false otherwise.
 - content(s) the number of items in s at time t.
 - capacity(s) the (fixed) maximal capacity of s.
 - totalPut(s) the number of items put into s until time t, not counting the initial ones.
 - totalFetch(s) the number of items fetched from s until time t.
 - totalLostByOverflow(s) the number of items lost by overflow from s until time t.
 - ...
- Operators: Complex queries can be built using following operators
 - logical: true,false,not(!),and(&),or(k),<,>,...
 - temporal logic: hasAlwaysBeen, hasBeen, since,...
 - arithmetic: +, -, *,/,sum,...
 - temporal arithmetic: time, min, max, avg, integral...

Tool Demo



Queries in SimQRi tools (The Eclipse one)

Global Cost Optimisation Example



- Given the process we have presented earlier
 - Each % of element in trash after rework costs 200 PU
 - Each time unit costs 10 PU
- What is the optimum recycling rate of « Disassembly » process
 - Demo in the tool + Excel sheet

Order Treshold Optimisation Example



- Given the process we have presented earlier where each supplier has a delay of 10 days (mean value of Gaussian law, 2 days of std dev)
- What is the optimum order treshold for the different storages?

Order Treshold Optimisation Example



- Given the process we have presented earlier where each supplier has a delay of 10 days (mean value of Gaussian law, 2 days of std dev)
- What is the optimum order treshold for the different storages?

Value	Idle time of production process
10 parts	26%
20 parts	4%
30 parts	0%

Behind the Scenes



- Monte Carlo techniques for aggregating results
- Efficient query evaluations
 - Incremental evaluation throughout the simulation run
 - Minimal updates
 - Update only the relevant fragment of queries
 - Non accumulating expressions (e.g. +): evaluated only at the end
 - Accumulating expressions: evaluated at each step
 - Bottom-up updates to allow the sharing of sub-queries

Behind the Scenes (cont'd)

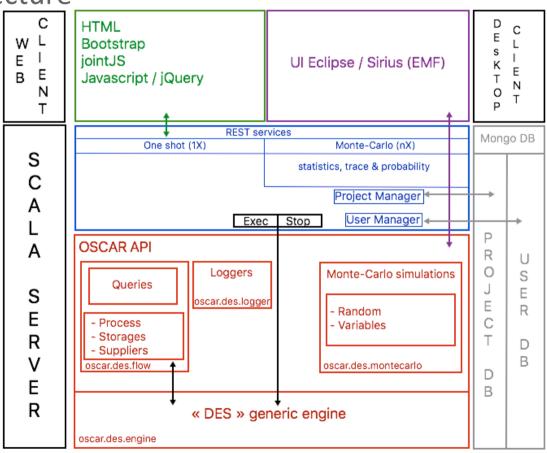


- Algorithm overview
 - 1. Instantiate the model and all the queries into the engine
 - 2. Perform one-shot analysis on the structure of the queries in order to label each sub-expression as accumulating or nonaccumulating
 - 3. Put accumulating expressions an evaluation list (also captures the order to follow when updating them at each step)
 - 4. At each step of the simulation, update the accumulating expressions are updated following the evaluation list
 - 5. At the end of the simulation run, update the non-accumulating expressions, following a similar bottom-up process

Our Tools

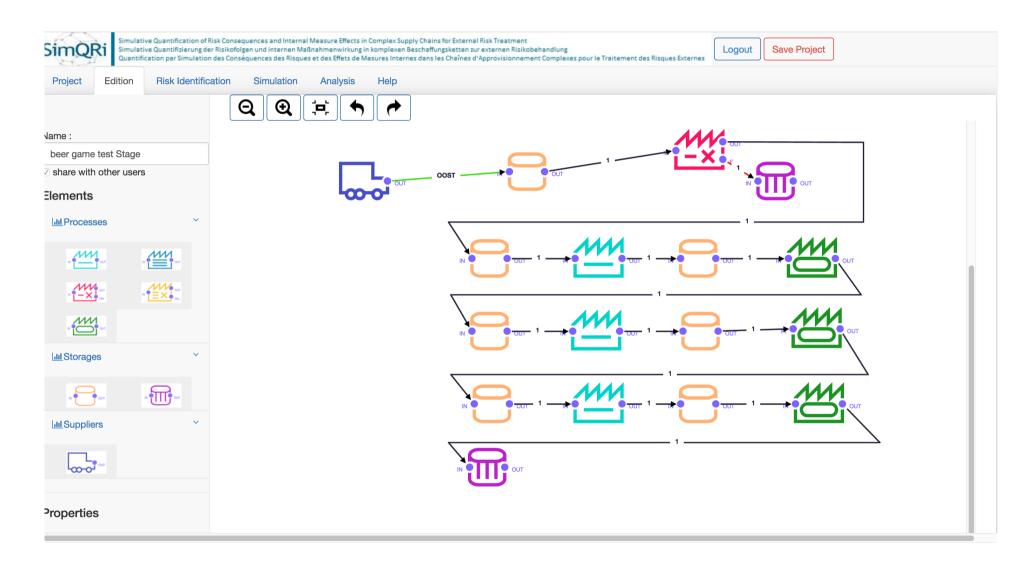


- Web-based version: https://simqri.cetic.be/
- Desktop version: Eclipse plugin based on Sirius
- Shared architecture



Web-based Version





Eclipse Version



Image: Contract of the text Image: Contract of text Image: Contracto of text Image: Contract of text		🖆 🔗 • 🛃 • 🖓 • 🏷 🔶 • 💸				Quick Access	8 5
type fire feet test B° B° BCK-Warinit B° B° BCK-Warinit I b° B° B° BCK-Warinit I b°	- Model Explorer 🔀 📃 🗖	♣ CaseStudy-variant X					-
► Cascy A. Cast Subject. A: submed of submed as the submed of submed as the subme	🖻 🔄 🗸	·····································	92% 🖌 🔟 🔚			😳 Palette	
► Cascy A. Cast Subject. A: submed of submed as the submed of submed as the subme	type filter text 🛛 😣					[.	
Surface S Subject S	▶ 🖾 GSCM-Variant						
Outline 23 • Supplint,A						_	
E Outline X I Subject A: Number of complete batchs Subject A: Subject A							
Guttine X + OP.2 with lock (REFLU) + Stronge, 2 + Output port + Stronge, 2 - TradeWithStronger + Stronge, 2 + Stronge, 2 + Stronge, 2 + Stronge, 2 - TradeWithStronger + Stronge, 2 + Stronge, 2 + Stronge, 2 + Stronge, 2 - TradeWithStronger + Stronge, 2 + Stronge, 2 + Stronge, 2 + Stronge, 2 - TradeWithStronger + Stronge, 2 + Stronge, 2 + Stronge, 2 + Stronge, 2 - TradeWithStronger + Stronge, 2 + Stronge, 2 + Stronge, 2 + Stronge, 2 - TradeWithStronger + Stronge, 2 + Stronge, 2 + Stronge, 2 + Stronge, 2 - TradeWithStronger + Stronge, 2 + Stronge, 2 + Stronge, 2 + Stronge, 2 - TradeWithStronger Protections - Courters Table, 2 - Stronge, 2 + Stronge, 2 - Stronger, 2 - Stronger, 2 - Stronger, 2 - Stronger, 2 - Stronger, 2 + Stronger, 2 + Stronger, 2 - Stronger, 2 - Stronger, 2 - Stronger, 2 - Stronger, 2 - Stronger, 2 - Stronger, 2<		♦ Supplier_A	♦ Storage_A ♦ Cutting	_1			
Outline 3 • OP. B with Size (EFL) •						New Batch process	
Outline % Supplier.0		↔ OP_A with tick (REFI				🕨 📑 New Storage	
E Outline X		-00-01				New Output port	
Outline X • Supplier.2 • Supplier.2 • Supplier.3 • Orderes Table X2 • Properties • Interpreter Problem • Outline X • Supplier.4: Number of transitional database • Supplier.6: Number of transited batches • Supplier.6: Number of tran				\downarrow	Output Stock	C Edges	
Cutline Simple: Storage: S							
Supplier,B: Su				💠 Garbage			
Outline 13 Image: Comparison of the control table		♦ Supplier B	♦ Storage_B ♦ Cutting_2	Assemt		Process Output Port	-> Sto
E Outline % ↓ Storage & Supplier, C ↓ OP.C (FIXED) ↓ Storage C ↓						Supplier -> Storage	
E Outline 13		◆ OP_B with tick (REF			QA_Failed		
Cuttine [X] Image: Complexity of the c		100-01					
Cuttine [X] Image: Complexity of the c				Storage B Cut			
Cuttine X Image: Control Integrate Con				V Storago_D_Sat			
Image: Section of the units plus 1 Name Value ''One Sl Maximum Image: Section of the units plus 1 Section							
Image: Second					Disassembly		
Image: Second	E Outline 🕱 🗖 🗖	Supplier_C	Storage_C				
Image: Signed and Signed Signed and Signed and Signed and Signed and Signed and Signed			◆ Storage_C				
Image: Signed and Signed Signed and Signed and Signed and Signed and Signed and Signed			◆ Storage_C				
Image: Signed and Signed Signed and Signed and Signed and Signed and Signed and Signed	₽ 5 🗗 🔻		◆ Storage_C				
Name Value "One SI Maximum International States Value "One SI Maximum International States Value States St	> 5 - 1 - 2		◆ Storage_C				
Name Value "One SI Maximum International States Value "One SI Maximum International States Value States St	> 5 - 1 - 2		◆ Storage_C				
Name Value "One SI Maximum International States Value "One SI Maximum International States Value V	₽ ⊑ 🗗 マ		Storage_C				
TrashWithoutRework TrashWithoutRework totalPut("QA_Failed")*100.0htdlPut("Quput Stock") 535 16.4 9.7 543 0.222284/1130/431 Number of time units plus 1 Number of time units plus 1 plus(time.1) plus(time.1) 1011.00 1011.00 1001.00	₽ ⊑ 🗗 🔻	♦ OP_C (FIXED)					
Number of time units plus 1 Number of time units plus 1 <t< td=""><td>₽ ⊑ 🗗 マ</td><td>♦ OP_C (FIXED)</td><td>Queries Table 12</td><td>Velue</td><td>Trash</td><td>ir Mean (MC). Variance (MC)</td><td></td></t<>	₽ ⊑ 🗗 マ	♦ OP_C (FIXED)	Queries Table 12	Velue	Trash	ir Mean (MC). Variance (MC)	
Supplier_A: Number of started batches Supplier_A: Number of sarted batches Supplier_A: Number of completed batches Supplier_B: Number of sarted batches Supplie	₽ ⊑ 🗗 マ	Properties <> Interpreter Problems	Queries Table &		"One SI Maximur Minimu		Erro
Image: Supplier_A: Percentage of time idle Supplier_A: Percentage of time idle Supplier_B: Number of started batches Supplier_B: Number of started batches Supplier_B: Number of started batches Supplier_B: Number of completed batches Supplier_B: Percentage of time idle Supplier_B: Number of completed batches Supplier_B: Number of completed batches Supplier_B: Percentage of time idle Supplier_B: Percentage of time idle Supplier_B: Number of completed batches Supplier_B: Number of completed batches Supplier_B: Number of completed batches Supplier_B: Percentage of time idle Supplier_B: Percentage of time idle Supplier_B: Number of completed batches Supplier_B	₽ ⊑ 🗗 マ		Queries Table & Name TrashWithousRework	totalPut("QA_Failed")*100.0/totalPut("Output Stock")	"One SI Maximur Minimu 5.35 10.64 0.97	5.43 0.12292264411300431	
Supplier_B: Number of started batches Supplier_B: Number of started batches startedBatchCount("Supplier_B") 16.0 2.00 2.00 0.0 Supplier_B: Number of completed batches Supplier_B: Number of completed batches Supplier_B: Number of completed batches Supplier_B: Percentage of time idle Supplier_B: Percentage of time idle Supplier_B: Percentage of time idle 3.00 1.00 <t< td=""><td>₽ ⊑ 🗗 マ</td><td>Properties <> Interpreter Problems Problems TrashWithoutRework Number of time units plus 1</td><td>Queries Table & Name TrashWithouRework Number of time units plus 1</td><td>totalPut("QA_Failed")*100.0/totalPut("Output Stock") plus(time,1)</td><td>"One SI Maximur Minimu 5.35 10.64 0.97 1001.00 1001.00 1001.00</td><td>5.43 0.12292264411300431 1001.00 0.0</td><td></td></t<>	₽ ⊑ 🗗 マ	Properties <> Interpreter Problems Problems TrashWithoutRework Number of time units plus 1	Queries Table & Name TrashWithouRework Number of time units plus 1	totalPut("QA_Failed")*100.0/totalPut("Output Stock") plus(time,1)	"One SI Maximur Minimu 5.35 10.64 0.97 1001.00 1001.00 1001.00	5.43 0.12292264411300431 1001.00 0.0	
Supplier_B: Number of completed batches Supplier_B: Percentage of time idle Suppl	₽ 5 🗗 🔻	OP_C (FIXED) OP_C (FIXED) Properties <> Interpreter Problems Problems TrashWithoutRework Number of time units plus 1 Supplier_A : Number of started batches	Queries Table & Name TrashVilfoudRework Number of time units plus 1 Supplier_A: Number of started batches	totalPut("OA_Failed")*100.0/totalPut("Output Stock") plus(time,1) startedBatchCount("Supplier_A")	**One SI Maximur Minimu 5.35 10.04 0.97 1001.00 1001.00 17.00 2.00 2.00	5.43 0.12292264411300431 1001.00 0.0 2.00 0.0	
Image: Supplier_B : Percentage of time idle Supplier_B : Percentage of time idle div(totalWaitDuration("Supplier_B"), time) 1.00 1.00 1.00 0.0	₽ 5 🗗 🔻	OP_C (FIXED) OP_C (FIXED) Properties <> Interpreter Problems Problems TrashWithoutRework Number of time units plus 1 Supplier_A : Number of started batches Supplier_A : Number of completed batches	Queries Table & Name TrashWithouRework Number of time units plus 1 Supplier_A: Number of started batches Supplier_A: Number of completed batches	totalPut("OA_Failed")*100.0/totalPut("Output Stock") plus(time,1) startedBatchCount("Supplier_A") completedBatchCount("Supplier_A")	*One SI Maximur Minimu 5.35 10.44 0.97 1001.00 1001.00 100.00 17.00 2.00 2.00 17.00 2.00 2.00 17.00 2.00 2.00 1.00 1.00 1.00	5.43 0.12292264411300431 1001.00 0.0 2.00 0.0 2.00 0.0 1.00 0.0	
*	₽ ⊑ 🗗 マ	 OP_C (FIXED) OP_C (FIXED) Properties <> Interpreter Problems TrashWithoutRework Number of time units plus 1 Supplier_A : Number of started batches Supplier_A : Percentage of time idle Supplier_B : Number of started batches 	Queries Table & Name TrashWithouRework Number of time units plus 1 Supplier_A: Number of started batches Supplier_A: Number of completed batches Supplier_A: Percentage of time idle Supplier_B: Number of started batches	totalPut("OA_Failed")*100.0htotalPut("Output Stock") plus(time,1) startedBatchCount("Supplier_A") completsdBatchCount("Supplier_A") div(totalWailDuration("Supplier_A"), time) startedBatchCount("Supplier_B")	"One SI Maximur Minimu 5.35 10.44 0.97 1001.00 1001.00 1010.00 17.00 2.00 2.00 1.00 1.00 1.00 1.00 1.00 1.00 1.00 2.00 2.00 1.00 1.00 1.00 1.00 2.00 2.00	5.43 0.12282284411300431 1001.00 0.0 2.00 0.0 1.00 0.0 2.00 0.0 2.00 0.0	
Supplier_C: Number of started batches Supplier_C: Number of sta	₽ ⊑ 🗗 マ	 OP_C (FIXED) Properties <> Interpreter Problems TrashWithoutRework Number of time units plus 1 Supplier_A : Number of started batches Supplier_A : Number of completed batches Supplier_A : Number of started batches Supplier_A : Number of started batches Supplier_B : Number of started batches Supplier_B : Number of completed batches 	Queries Table & Name TrashWibouRework Number of time units plus 1 Supplier_A: Number of started batches Supplier_A: Number of completed batches Supplier_A: Number of started batches Supplier_B: Number of started batches Supplier_B: Number of completed batches	totalPut("OA_Failed")*100.0htotalPut("Output Stock") plus(time,1) stariedBatchCount("Supplier_A*) completedBatchCount("Supplier_A*) div(totalWailDuration("Supplier_A*) stariedBatchCount("Supplier_B*) completedBatchCount("Supplier_B*)	"One SI Maximur Minimu 535 10.41 097 1001.00 1001.00 1001.00 17.00 2.00 2.00 17.00 2.00 1.00 10.04 1.00 1.00 10.05 2.00 1.00 10.00 1.00 1.00 10.00 2.00 2.00 10.00 2.00 2.00 10.00 2.00 2.00 16.00 2.00 2.00	543 0.12292284411300431 1001.00 0.0 2.00 0.0 1.00 0.0 2.00 0.0 2.00 0.0 2.00 0.0 2.00 0.0	
♦ Supplier_C: Number of completed batches Supplier_C: Number of completed batches completed batches completedBatchCount("Supplier_C") 29.00 1.00 1.00 1.00 0.0	₽ ⊑ 🗗 マ	 OP_C (FIXED) OP_C (FIXED) Properties <> Interpreter Problems TrashWithoutRework Number of time units plus 1 Supplier_A : Number of started batches Supplier_A : Number of completed batches Supplier_A : Number of started batches Supplier_B : Number of time idle 	Aureices Table & Name TrashWithouRework Number of time units plus 1 Supplier_A: Number of started batches Supplier_A: Percentage of time idle Supplier_A: Percentage of time idle Supplier_B: Number of scarted batches Supplier_B: Number of scarted batches Supplier_B: Number of scarted batches Supplier_B: Percentage of time idle	totalPut("OA_Failed")*100.0htalPut("Output Stock") plus(time,1) startedBatchCount("Supplier_A") completedBatchCount("Supplier_A"), time) startedBatchCount("Supplier_P"), time) startedBatchCount("Supplier_B") completedBatchCount("Supplier_B") div(totalWaitDuration("Supplier_B"), time)	"One SI Maximur Minimu 5.35 10.44 0.97 1000 200 1001.00 17.00 2.00 2.00 10.00 1.00 1.00 10.00 2.00 2.00 10.00 1.00 1.00 10.00 2.00 2.00 10.00 1.00 1.00 10.00 1.00 1.00 10.00 1.00 1.00	5.43 0.12292284411300431 1001.00 0.0 2.00 0.0 2.00 0.0 2.00 0.0 2.00 0.0 2.00 0.0 2.00 0.0 2.00 0.0 2.00 0.0 1.00 0.0	

Conclusion



- We defined a meta-model for manufacturing processes based on Discrete Event Simulation with stochastic behaviour.
- Based on it, we developed a query language for expressing supply risks
 - Rich, extensible, efficient to evaluate
- Monte Carlo techniques for aggregating results of simulations, including queries.
- Two implementations
 - Web-based using OscaR-DES, Scalatra, MongoDB, Bootstrap, JQuery and JointJS
 - Desktop-based using OscaR-DES, Eclipse Modelling Framework and Sirius
- Available at https://simqri.cetic.be/

Tool homepage: https://simqri.cetic.be





Simulative Quantification of Risk Consequences and Internal Measure Effects in Complex Supply Chains for External Risk Treatment Simulative Quantifizierung der Risikofolgen und internen Maßnahmenwirkung in komplexen Beschaffungsketten zur externen Risikobehandlung Quantification par Simulation des Conséquences des Risques et des Effets de Mesures Internes dans les Chaînes d'Approvisionnement Complexes pour le Traitement des Risques Externes

Welcome to the SimQRi tools page

SimQRi aims at developping methods and tools for managing risk through supply chains including the procurement process, production process and possibly later delivery process. It proposes a dedicated graphical language for modelling such processes and an expressive domain specific language to express risk related queries. More information about the project, can be found on the project website: http://simgri.com

In this page, you can directly access the web interface of the software tool. You can also download the new desktop version based on Eclipse.

Web-based tool

The web-based tool only requires a recent web browser (Internet Explorer or Chrome recommanded). Your projects are stored on a server hosted in <u>CETIC R&D centre</u> in Belgium. You will first need to register (free). Then you will be able to

- login/logout
- · create project as private or shared project
- open a previously saved project (own or shared by others)
- · use a web-based editor to draw your process
- · identify main risks and specify them as queries
- run and analyse simple (one shot) simulation to see how your system behaves
- run Monte-Carlo simulation over the model and analyse raw output
- analyse the simulation results in more details based on the specified risk model
- save your project at any time

Note that although the web tool has login and accesss control, security is not totally enforced (e.g. no https encryption). We do not advise to use the tool to model sensible company processes. For this you can consider the desktop version below.

Desktop edition of the tool

The desktop edition of the tool is based on Eclipse and relies on EMF for the modelling and Sirius for the graphical editing. It directly embeds the OscaR.DES simulation engine.

In order to use the tool, you can:

• Download the Eclipse Bundle (New current update: 1.4.1), according to your operating system, which includes the editor and the simulator ready to use:

Open web-based tool



Aéropole de Charleroi-Gosselies Avenue Jean Mermoz 28 B-6041 Charleroi - Belgique

twitter.com/@CETIC

info@cetic.be

+32 71 490 700

twitter.com/@CETIC_be

linkedin.com/company/cetic

Y

in

Thank you!

Christophe Ponsard

Department Manager christophe.ponsard@cetic.be

Quentin Boucher

Senior Research Engineer quentin.boucher@cetic.be

Gustavo Ospina Senior Research ENgineer gustavo.ospina@cetic.be

www.cetic.be